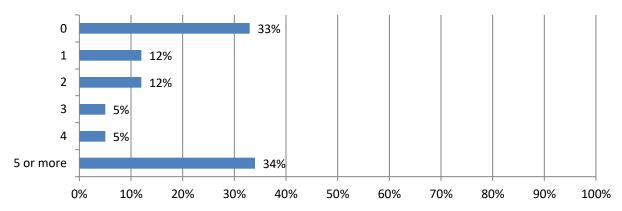


2019 Work Zone Awareness Survey Results

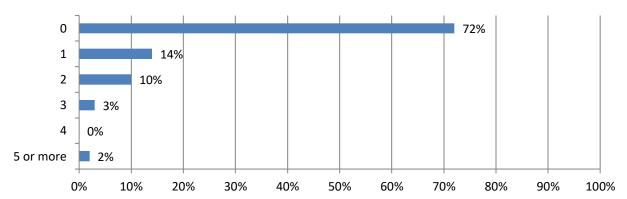
National Results

Total 392 responses; Responses varied for some questions. Percentages are based on responses to each question and may not sum to 100 due to rounding (total specified in some questions).

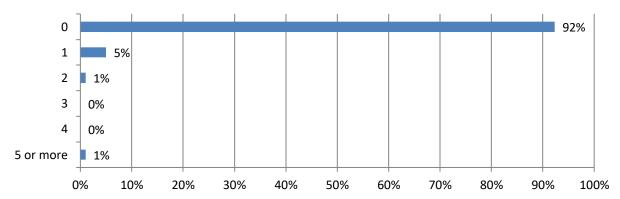
1. In the past 12 months, how many crashes involving a motor vehicle have occurred at a highway work zone where your firm operates? (391 Responses)



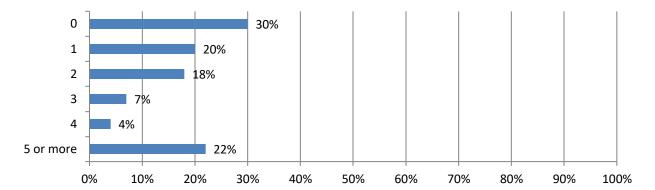
2. How many construction workers were injured in these crashes? (234 Responses)



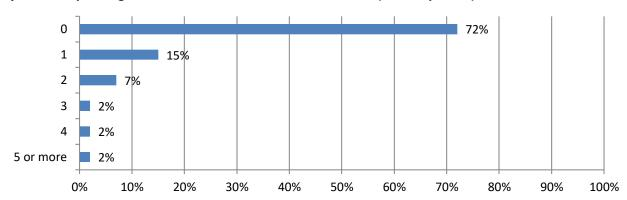
3. How many construction worker fatalities resulted from these crashes? (235 Responses)



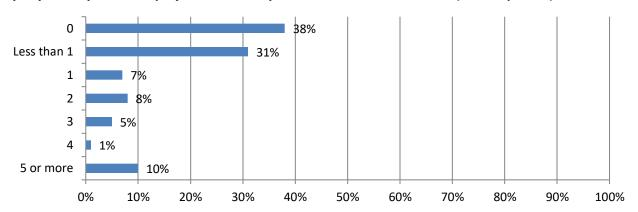
4. How many drivers or passengers were injured in these crashes? (230 Responses)



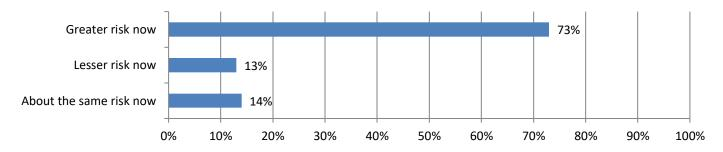
5. How many driver or passenger fatalities resulted from these crashes? (228 Responses)



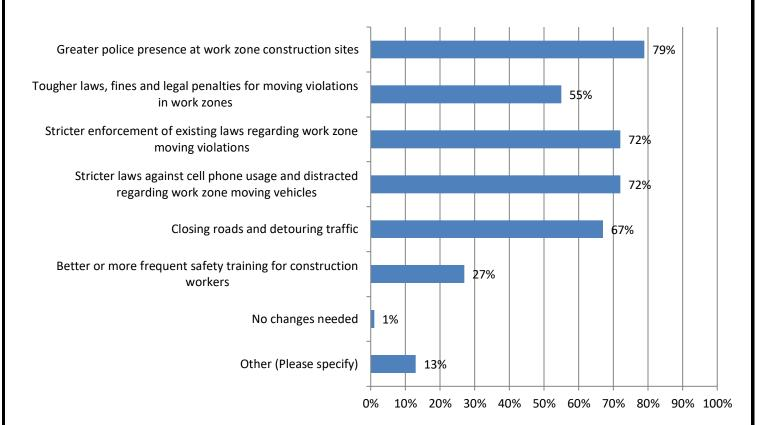
6. How many days have your firm's projects been delayed because of these crashes? (231 Responses)



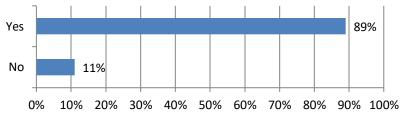
7. In your opinion, how much of a risk are highway work zone crashes now compared to a decade ago? (351 Responses)



8. Would any of these measures help reduce the number of highway work zone crashes, injuries and/or fatalities? (some respondents marked multiple answers) (351 Responses)



9. Would increased use of positive barriers where traffic is a concern help to reduce injuries and fatalities on your projects? (346 Responses)



10. Why do you think positive barriers are not regularly used? (some respondents marked multiple answers) (348 Responses)

